
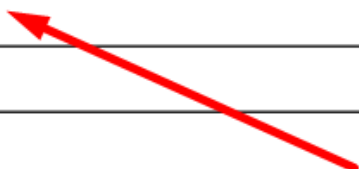


# Results [I-IX & XI]

## Printing of Date in Report Cards

The date is printed in the footer of the Report Card. This can be configured for each class separately.

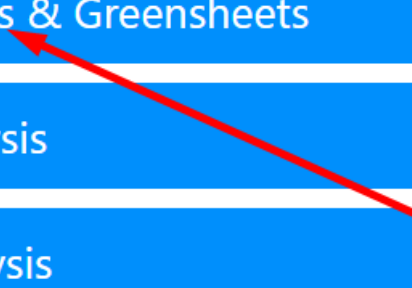
Music	A
Attendance: <b>70.97%</b>	
RESULT: Promoted to Class: <b>4 B</b>	
Place: Raipur Date: 23/03/2024	Jyoti CLASS TEACHER



To update the information, go to "Report Cards & Greensheets" from KV Admin's dashboard.

# Results [I-IX & XI]

## Result Management [I-IX,XI]

- ☰ Entry Status (Classes III to XI)
  - ☰ View / Unlock / Delete Entries
  - ☰ Online Publishing of Results
  - ⚽ Sports Grace Marks Management
  - ☰ Report Cards & Greensheets
  - ☰ Result Analysis
  - ☰ Range Analysis
- 

Click on "Edit" to modify the date.

# Results [I-IX & XI]

Report Card Viewer

[User Guide](#)

Report Card Header & Footer Management

[Manage Header](#)

[Manage Footer \(Signees\)](#)

Quick Search in Class

Class & Section	Report Card	Result Register	Greensheet	Result Date
1A	<a href="#">Final Report Card</a>	<a href="#">Result Register</a>		23/03/2024 <a href="#">Edit</a>
1B	<a href="#">Final Report Card</a>	<a href="#">Result Register</a>		23/03/2024 <a href="#">Edit</a>
1C	<a href="#">Final Report Card</a>	<a href="#">Result Register</a>		23/03/2024 <a href="#">Edit</a>

Unique solution ID: #1107

Author: Medialab®

Last update: 2024-03-20 04:59