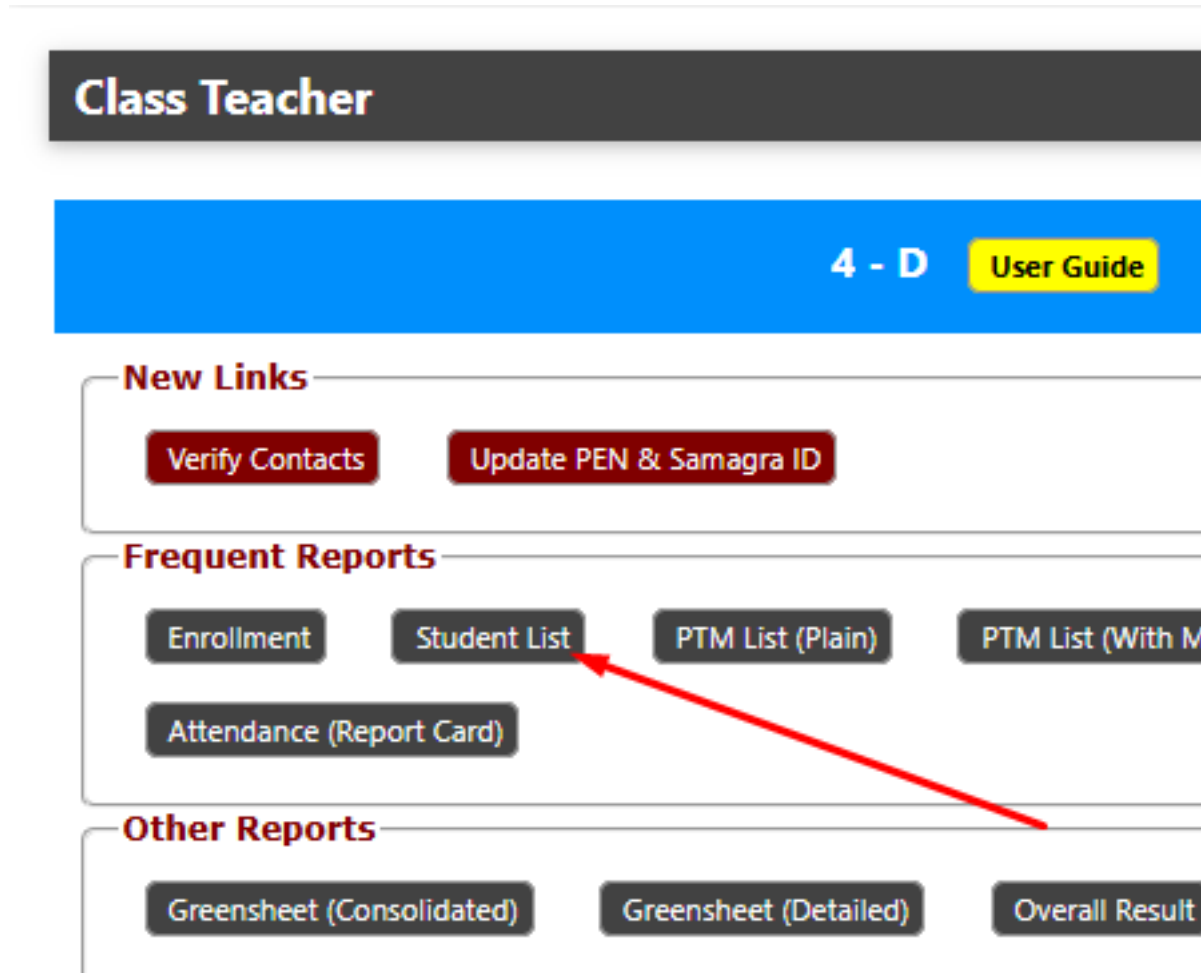


Class Teacher Panel

Deactivate Student after TC





The class teacher should deactivate a student when TC is issued. A student will not appear in marks entry, reports, attendance and anywhere once he is deactivated by the class teacher.

Go to Class Teacher Panel and click on "Student List"



Toggle the active button to Activate/Deactivate a student

Class Teacher Panel

Class: 4 D Student List						
Active Turn Off if TC Issued	Publish Online Result	Repeater Turn On if Repeater	Edit	Attendance	Report Card	UB
<input checked="" type="checkbox"/>	<input checked="" type="checkbox"/>	<input type="checkbox"/>		Attendance	Term I Final	2915831
<input checked="" type="checkbox"/>	<input checked="" type="checkbox"/>	<input type="checkbox"/>		Attendance	Term I Final	2915831
<input checked="" type="checkbox"/>	<input checked="" type="checkbox"/>	<input type="checkbox"/>		Attendance	Term I Final	2915831
<input type="checkbox"/>	<input checked="" type="checkbox"/>	<input type="checkbox"/>		Attendance	Term I Final	2915831

To print report card of an inactive student, Activate him temporarily, print the report and then deactivate him again.

Unique solution ID: #1123

Author: Medialab®

Last update: 2025-01-27 08:41