
STAFF PERFORMANCE ANALYSIS SPA-01 AND SPA-03

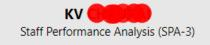
THE STAFF PERFORMANCE ANALYSIS HELPS THE RO TO TRACK AND MONITOR THE PERFORMANCE OF A STAFF.

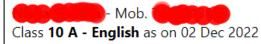


THE SPA-01 GIVES YOU THE OVERALL PERFORMANCE OF AN EMPLOYEE FOR THE CLASSES ASSIGNED ALONGWITH THE PASS% MARKS SUBJECT ETC.

SESSION: 2022-2												
OV	of KV											
SI.	Class	Section	Subject	Test		PASS %			Marks			
				Test	Month	APPEARED	PASSED	PASS %	Low	High	Avg	
1	10	Α	English	PT - 1	2207	32	20	62.5	15.0	90.0	49.6	
2	10	Α	English	PT - 2	2209	32	24	75	15.0	90.0	58	

THE SPA03 GIVES THE PERFORMANCE REPORT TEACHERWISE ALONG WITH THE STUDENT LIST AND MARKS FOR CLASS 10TH AND 12TH.





SI.	Student	PT - 1 (MM: 40)	PT - 2 (MM: 40)
1	AASHISH UIKEY	9	10
2	ABHISEKH SANODIYA	20	25
3	ADITYA PANAGAR	12	13
4	ARYAN RAGHUWANSHI	14	19
5	ATHARV SINGH THAKUR	31	32
6	BHAGVATI RAGHUWANSHI	7	15
7	CHETAN JAIN	36	36
8	CHITRANSHU SONI	31	36
9	DANISH MANSURI	6	6
10	HIMESH RAGHUWANSHI	10	13
11	JAHNAVI RAGHUWANSHI	30	30

THE RED INDICATORS ON NUMBERS INDICATE THAT THE PARTICULAR STUDENT HAS OBTAINED LESS THEN PASSING MARKS FOR THAT PATRICULAR TEST.

NOTE-THE PERSONAL DETAILS OF THE EMPLOYEE IS ALSO GIVEN ALONG WITH THE REPORT INCASE THE RO WANTS TO CONTACT THAT EMPLOYEE DIRECTLY.

Unique solution ID: #1062 Author: Vibhore Ojha

Last update: 2023-03-17 17:48