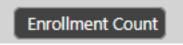
Class Teacher panel features for Class(1-8)

Enrollment Count-

After getting the role assigned as class teacher, the teacher can see the enrollment count.



by clicking this link.


	CLASS WISE & CATEGORY WISE ENROLLMENT POSITION																													
CN-	SNo. Class Stream Section			Total Enrollment		BOYS (Reservation-Cat)				BOYS (Admission-Cat)				GIRLS (Reservation-Cat)					GIRLS (Admission-Cat)											
SINO.	SNo. Class Stream Sect		Section	on Total Enrollment	General	SC	ST	ОВС	PH	Mslm	Mnrity	TOTAL	1	П	m r	vν	VI	TOTAL	General	SC S	т о	3C P	H Mslr	n Mnrity	TOTAL	1	11 111	IV	v vi	TOTAL
1	10		Α	40	6	4	2	4	0	0	0	16	9	0	1 () (6	0	16	5	5	3 9) (1	1	24	18	1 0	0	5 0	24

The class teacher can see the enrollment report class wise and category wise for the classes assigned.

Student List-

	Publish Online Result	Edit	UBI ID	Roll No.	Name		Date of Birth	Father's Name	Mother's name	AdmYr	AdmCat	Category	Minority	Mobile	Email	BldGrp	UIDAI
•	•	ø		1	AANYA GANDHARV	G	01 Sep 2006	INDAL SINGH	MAYA	2013	I	SC	N			B+	and the second
•	•	ø		2	ADITA PATEL	G	18 Feb 2008	VINOD KUMAR PATEL	ASHA	2014	П	OBC	N		and the second	AB+	

The student list shows all the students in your class. It contains all the personal details of the students.



it.

The pencil button can be used to edit the details of any student and update





The status button can be turned on/off. Once this button is turned off the particular student will not be seen in any record except for the class teacher. Suppose a student has taken TC and has left the school, the class teacher can turn off the status of that particular student so that it's record is not shown anywhere like marks entry, report card etc. This can be considered as deleting the student but it will be always available in class teacher's record.





The class teacher also has the right to stop the online publication of result for a particular student. once the button is turned off the result will be prepared it will be shown in report card but it won't be visible to parents in their portal.

Roll Number-

The roll number can be updated by the class teachers. The default roll number will be 0 for all the students, after that the Class teacher needs to update the roll number accordingly.

Class: 10 A Student List

Roll No.	New Roll No.	Name	Gender
1	1	AANYA GANDHARV	G
2	2	ADITA PATEL	G
3	3	AKANSHA SINGH	G

After entering the new roll numbers press

Update Roll Nos.

Attendance-

The class teacher needs to update the attendance for the students.

How it works

Before printing marksheet for Term 1, enter attendance and total Meetings as per 1st term.

Before printing for term 2, Update the Total Meetings and attendance of individual students to TOTAL value in the Session (Including both terms)

Total Meetings: Enter meetings (1 to 600)

Roll	Student	Attendance
1	AANYA GANDHARV	

The attendance is visible in the marksheet. After entering the attendance click update attendance.

Incase of online classes click

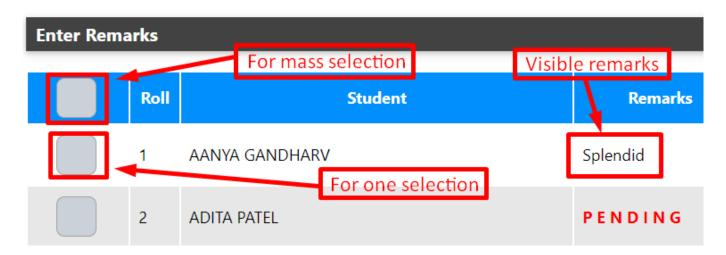
Mark NO Attendance due to Online Classes

Page 3 / 6

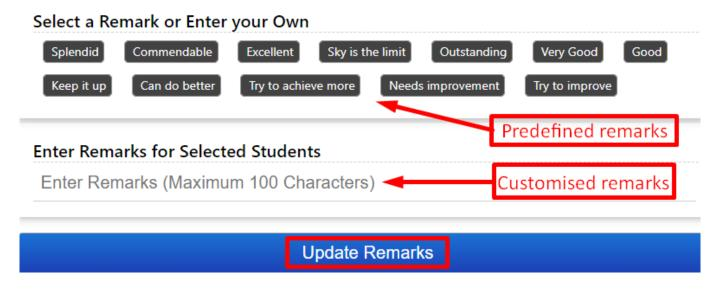
Remarks-

The teacher can update remarks for students which will be visible in the student/parent portal.

For giving remarks, the class teacher can either select whole class at once by clicking on the topmost box or can give remarks one by one by selecting the students.



The remarks can be either given from the set of predefined ones or can be given in a customised form by typing into the comment box.



After giving the remarks click on update remarks. The remarks given will also be visible in front of the students name in the class teacher panel.

Overall percentage-

The overall % obtained by the students can be seen by the class teachers based on the marks entry.

S No.	Admn. No.	Name of Student	Date of Birth	Father's Name	Mother's Name	Result	%
1		AANYA GANDHARV		INDAL SINGH	MAYA	0/0	NAN
2 .		ADITA PATEL		VINOD KUMAR PATEL	ASHA	0/0	NAN
3		AKANSHA SINGH		rajesh kumar singh	GEETA	0/0	NAN
4		ANUJA YADAV		Vijay yadav	SHILPI YADAV	0/0	NAN
5		ANUSHKA BROWN	$\begin{array}{cccccccccccccccccccccccccccccccccccc$	DANIEL BROWN	SADHANA BROWN	0/0	NAN
6		ASHRITA WARKADE		PHAGOO SINGH WARKADE	SUBHADRA WARKADE	0/0	NAN
7		HARSHITA KULASTE	The second	Sahdeo singh kulaste	SUSHEELA KULASTE	0/0	NAN

Marks entry-

The class teacher can also see the marks entry for their respective classes. The marks entry is displayed alongwith the subject name, exam name, maximum marks, entry date and time and entered by/ locked(status which is obtained when the checker locks the marks).

Class: 8 A Status of Marks Entry (Term 1)

Exam	Subject	ММ	Entry Date	Level
PenPaper-PT1	English (801)	100	01 Sep 2022 08:36 PM	LOCKED
	Hindi (802)	100	01 Sep 2022 08:55 PM	TEACHER
PenPaper-MT	English (801)	100	01 Sep 2022 08:38 PM	TEACHER
	Hindi (802)	100	01 Sep 2022 08:56 PM	TEACHER

Report card-

The report card can be seen by the class teacher based on the marks entry by subject teacher of their class.



KENDRIYA VIDYALAYA MODEL KV 6

| Phone:





ACADEMIC SESSION : 2022-23 REPORT CARD FOR CLASS 8-A (TERM I)

Name : SHALINI SONI Roll No. : 1 Admission No : 000383

Date of Birth : 28 Jul 2009 Mother's Name : VANDANA SONI Father's Name : ARUN KUMAR SONI

S No.	SUBJECT	PenPaper-PT1 (10.0)	SubEnr (5.0)	NoteBook (5.0)	PenPaper-MT (60.0)	MDP (10.0)	LDiary (10.0)	Total (100)	Grade
1	English	6.7	4.4	4.5	35.6	13.5	9.0	74	B1
2	Hindi	6.7	4.5	4.5	36.0	13.1	9.0	74	B1
3	Mathematics	6.8	4.5	4.4	36.0	13.2	9.0	74	B1
4	Science	6.7	4.5	4.5	35.6	13.5	9.0	74	B1
5	Social Science	6.7	4.5	4.5	36.0	13.5	9.0	75	B1
6	Sanskrit	6.8	4.5	4.5	35.6	13.5	9.0	74	B1

	Co-Scholastic Areas: [on a 3-point (A-C) grading scale]												
Work Education	-	Art Education	-	Health and Physical Education	-								
Discipline	-	ICT Skills	-										

Attendance: NOT UPDATED	Class Teacher's Remarks: Sky is the limit

Place

Date: 03 May 2022 (Tue) Class Teacher Checker Principal

91-100	81-90	71-80	61-70	51-60	41-50	33-40	32 & below
A1	A2	B1	B2	C1	C2	D	E

Unique solution ID: #1081

Author: Vibhore Ojha

Last update: 2023-03-17 18:32